

Thermal testing of soils

Recent developments at Imperial College

GSHPA Fifth Technical Seminar 26 November 2014, De Montfort University, Leicester David M. G. Taborda

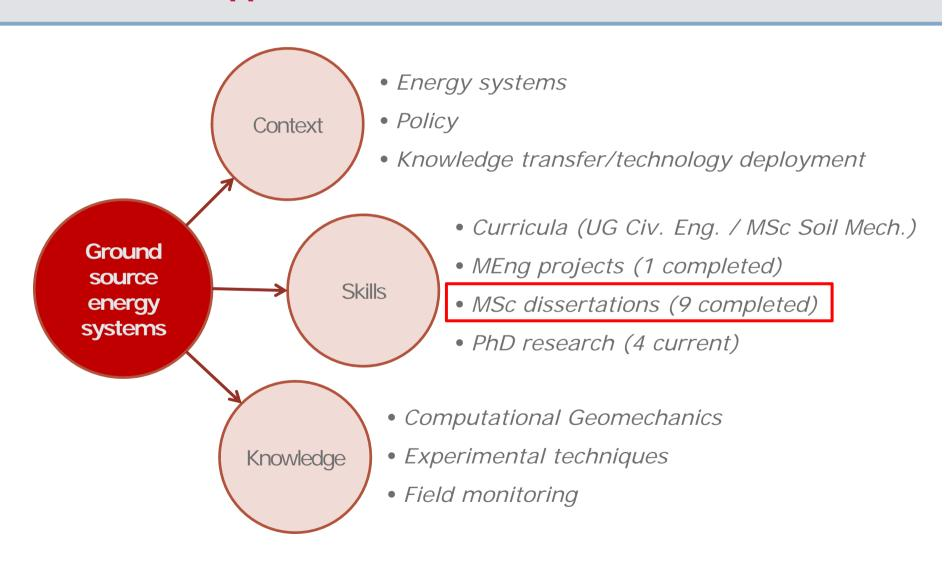
Contents

- Background
- Research Approach
- Numerical Research
- Experimental Research
- Summary & Conclusions

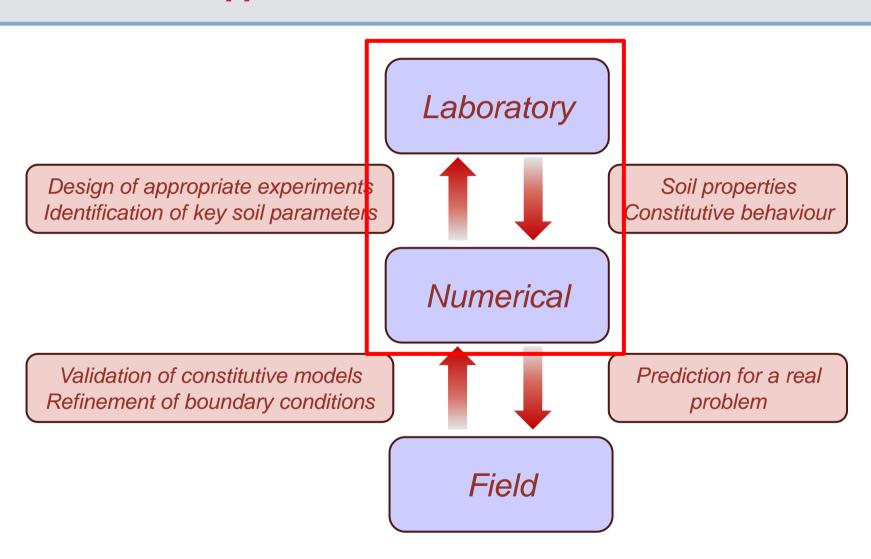
Background

- Research at the Geotechnics Section at Imperial College covers a wide range of topics (offshore geotechnics, tunnelling, excavations, embankments, advanced soil testing, computational geomechanics, etc.)
- Energy Geotechnics was established recently, including ground-source energy systems (2012) and nuclear waste disposal (2013)
- Interfaces with other areas of the Civil Engineering
 Department (subsurface hydrology, energy systems,
 materials, etc.) and College through the Energy Futures Lab

Research Approach



Research Approach



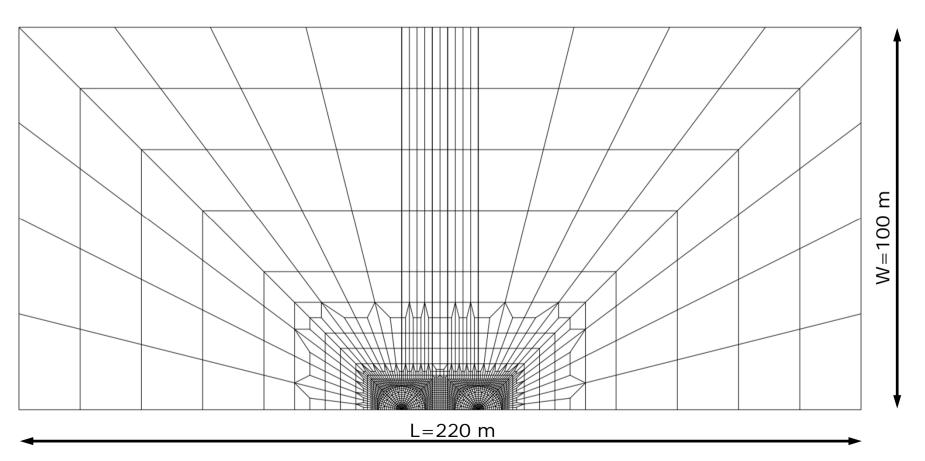
Computational Research

Upgrade of Finite Element Code ICFEP

- Developed in-house over the last 30 years
- Finite Element code for the nonlinear analysis of Geotechnical structures under static or dynamic loads
- Hydro-mechanical coupling
- Capable of modelling saturated and unsaturated geomaterials
- Implementation of heat flow algorithm and THM coupling
- Development of thermo-plastic mechanical models for geomaterials
- Simulation of open loop systems and heat storage schemes
- Analysis and design of geotechnical structures under non-isothermal conditions

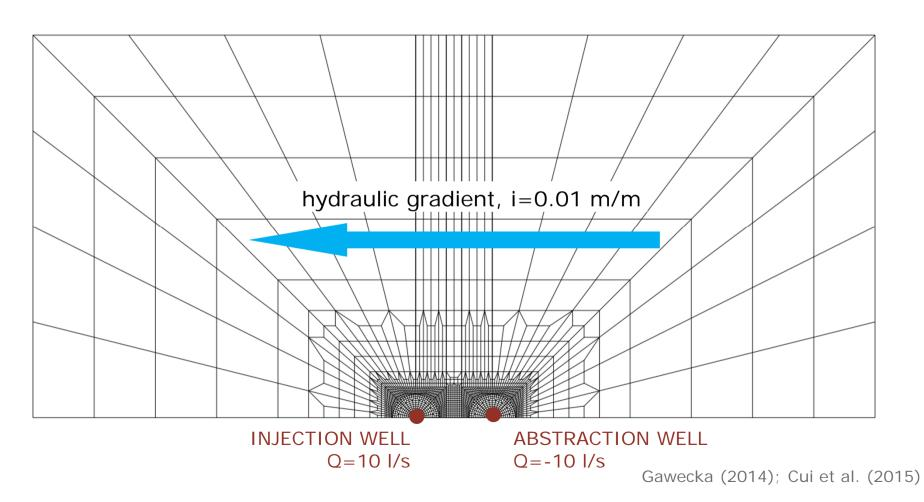
Simulation of open-loop systems

FE Mesh (1908 elements)



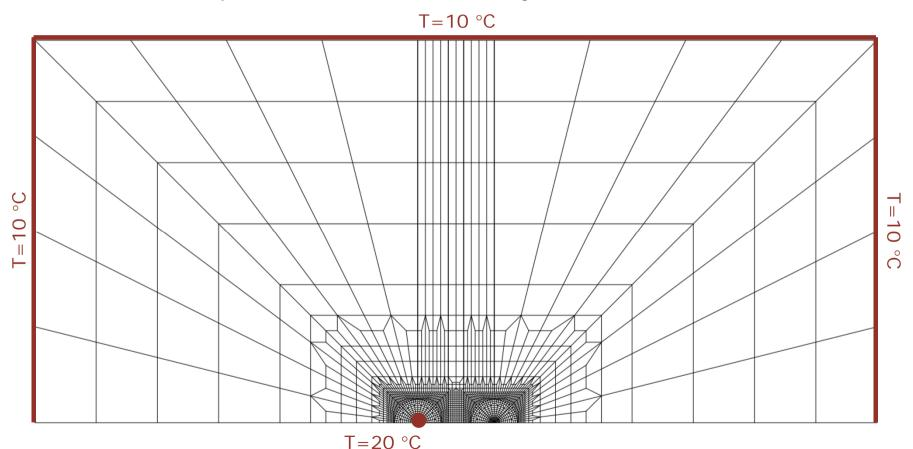
Simulation of open-loop systems

Hydraulic conditions (k = 0.05 m/day)



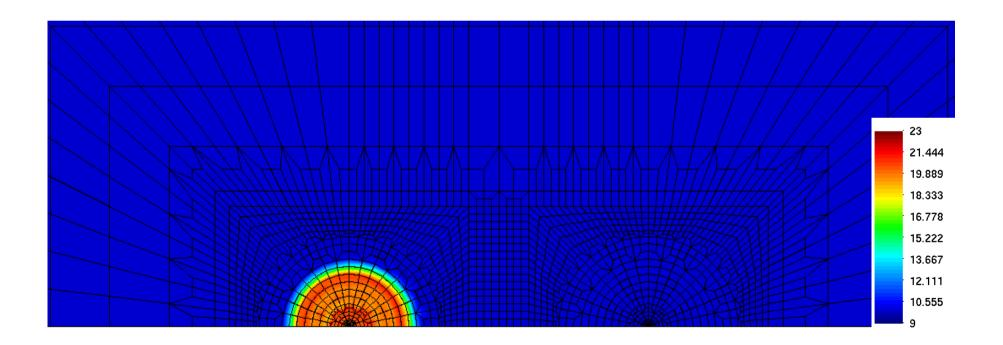
Simulation of open-loop systems

Prescribed temperatures → initial: 10°C; injection: 20°C



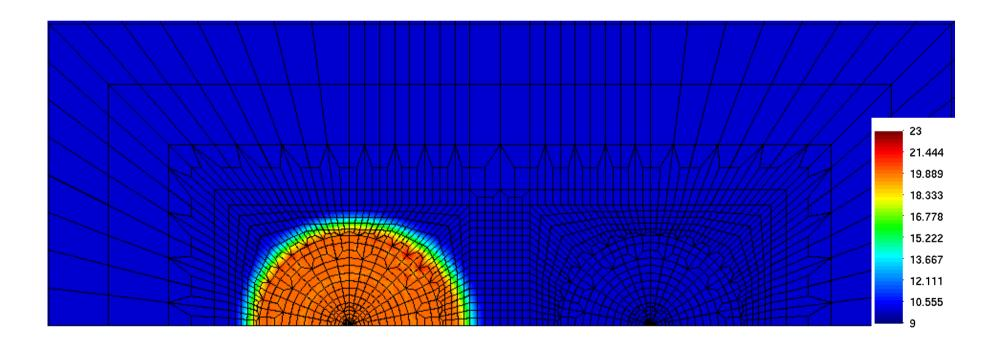
Simulation of open-loop systems

i=0.01 m/m t=2 days



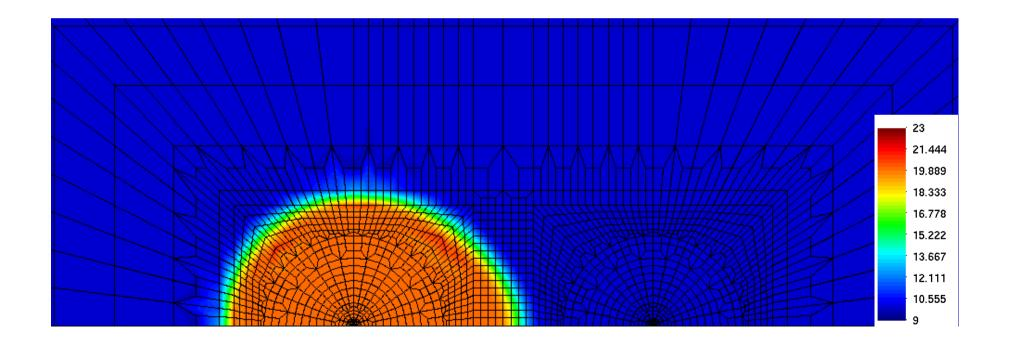
Simulation of open-loop systems

i=0.01 m/m t=6 days



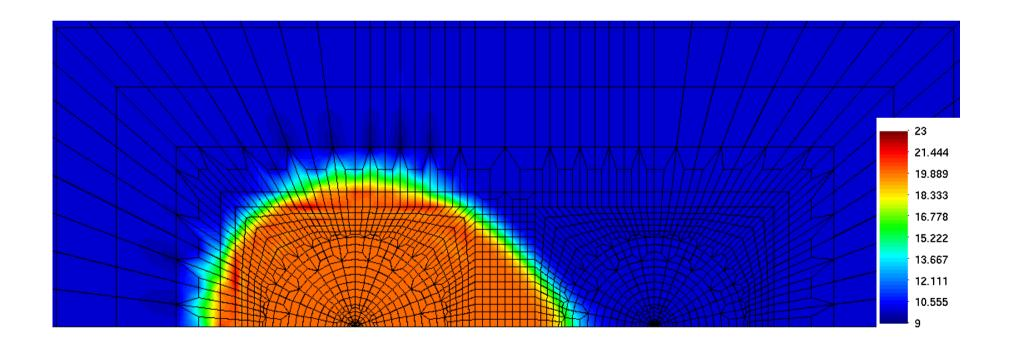
Simulation of open-loop systems

i=0.01 m/m t=10 days



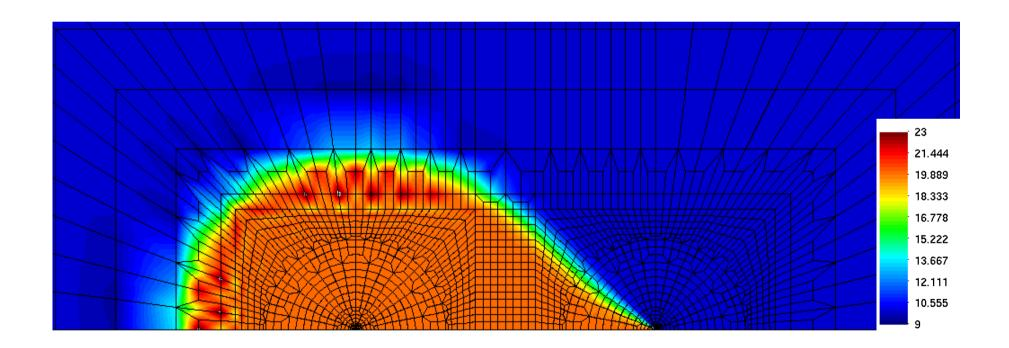
Simulation of open-loop systems

i=0.01 m/m t=14.5 days

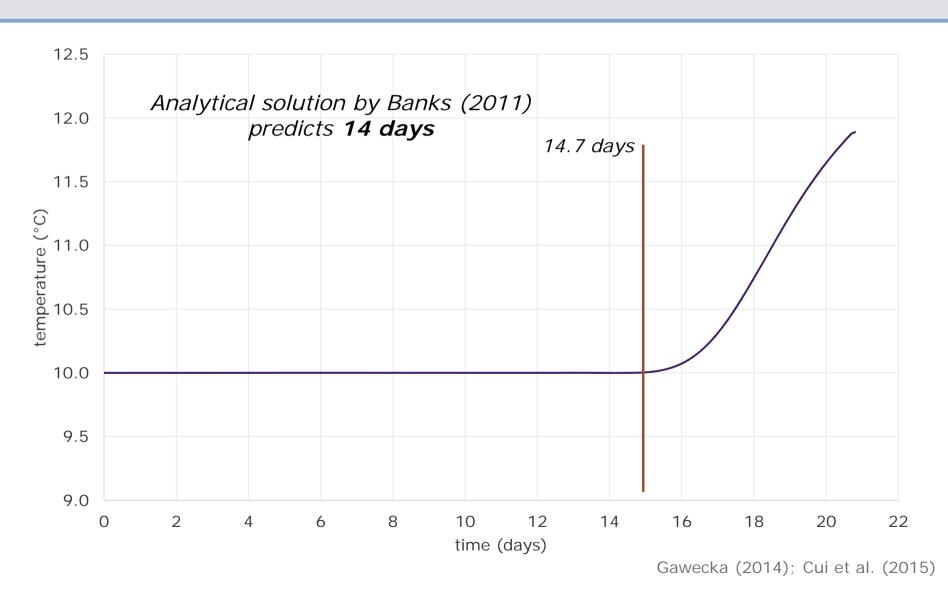


Simulation of open-loop systems

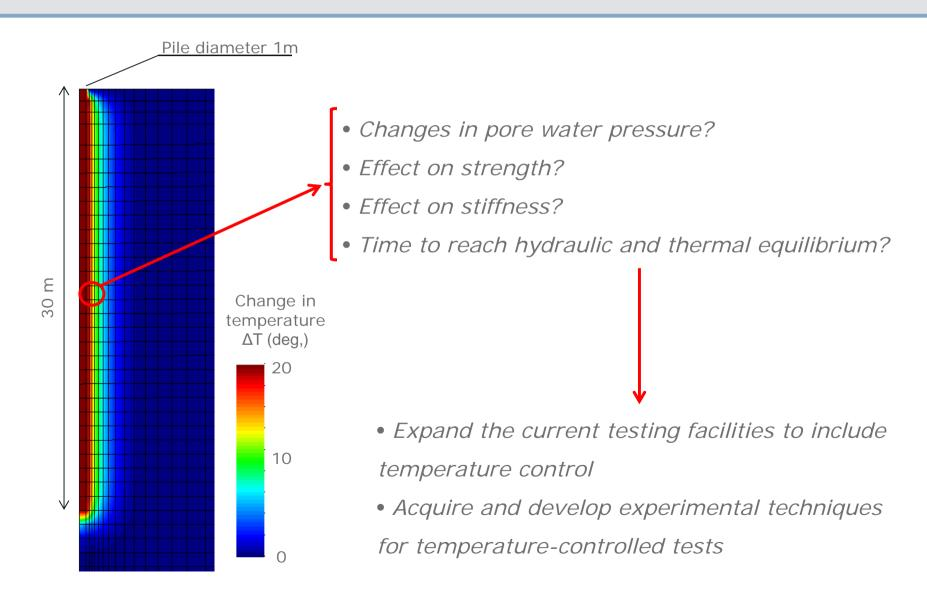
$$i=0.01$$
 $t=21$ days



Simulation of open-loop systems




Simulation of thermo-active piles



Experimental Research

Temperature-controlled triaxial apparatus Mk1

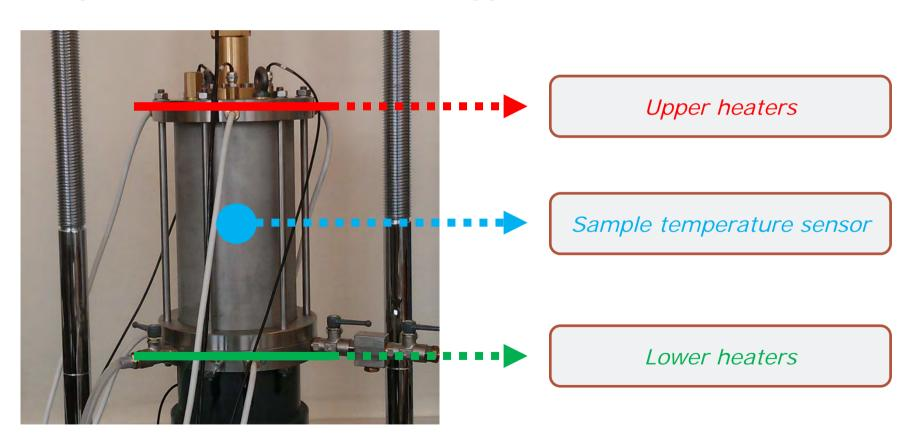


Main characteristics

- sample diameter 38 mm or 50 mm
- strain-controlled loading
- confining pressure up to 800 kPa
- heating elements at both extremities of sample
- maximum working temperature of 85 deg C

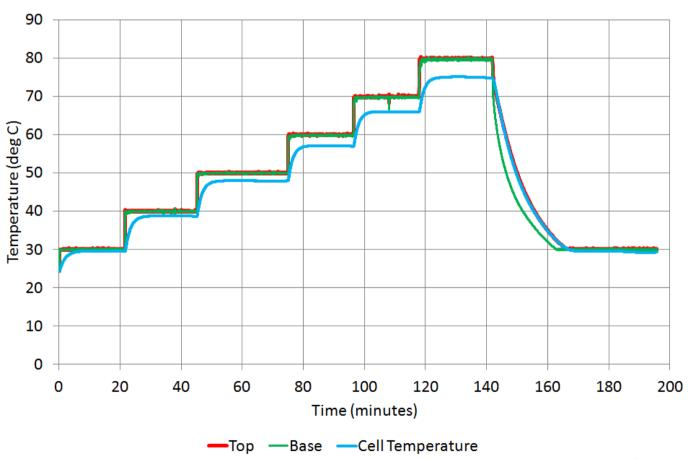
Experimental Research

Temperature-controlled triaxial apparatus Mk1



Experimental Research

Temperature-controlled triaxial apparatus Mk1



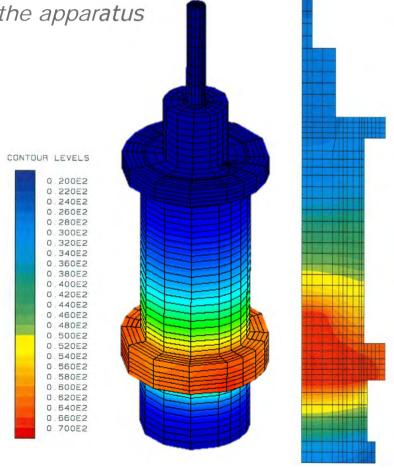
Experimental Research

Finite-element analysis:

- Understand the thermal performance of the apparatus
- 2D axisymmetric and 3D analyses
- Simulation of convective heat transfer

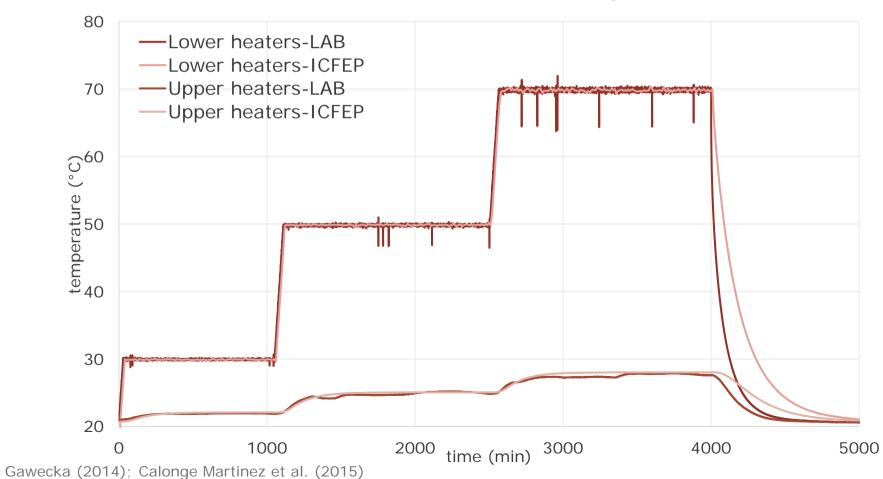
$$q = h \cdot (T - T_{\infty})$$

- Cell filled with air or water
- Different tests:
 - o Lower heaters only
 - o Upper heaters only
 - o Both sets of heaters



Experimental Research

Simulation of a test with lower heaters only



Experimental Research

Laboratory testing and finite-element analysis:

- Demonstrate the uniformity of temperature within the sample
- Three temperature sensors within the samples
- Different tests:
 - o No cell
 - o Cell filled with air
 - o Cell filled with water
 - o Cell filled with water + insulation
- Good agreement with FE analyses
- Differences between sensors in the sample limited to 0.2 deg C



New Experimental Equipment

Temperature-controlled triaxial apparatus Mk2

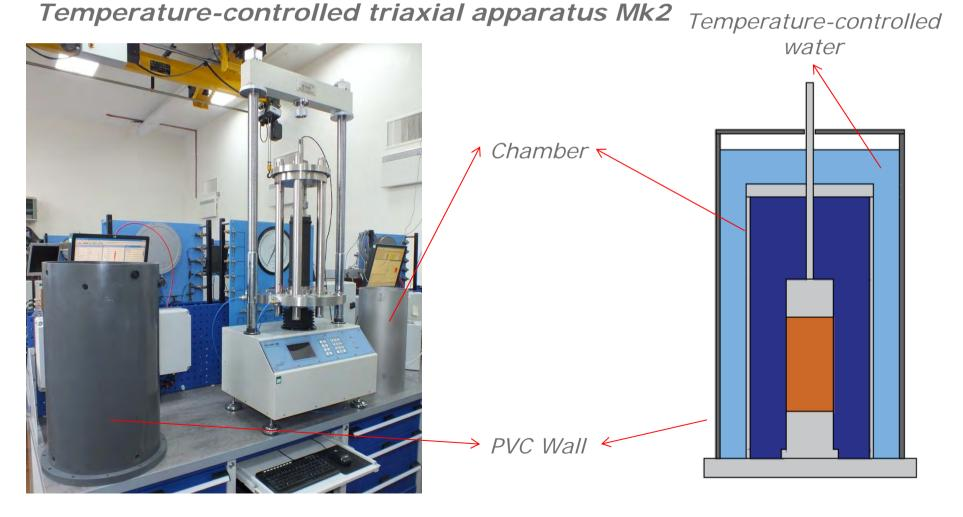


Main characteristics

- sample diameter 50 mm or 100 mm
- strain-controlled loading
- confining pressure up to 5 MPa
- working temperatures from 5 deg C to 85 deg C

New Experimental Equipment

Topopopolica de la designación de la composição de la com



New Experimental Equipment

Thermal & Hydraulic conductivity cell

Main characteristics

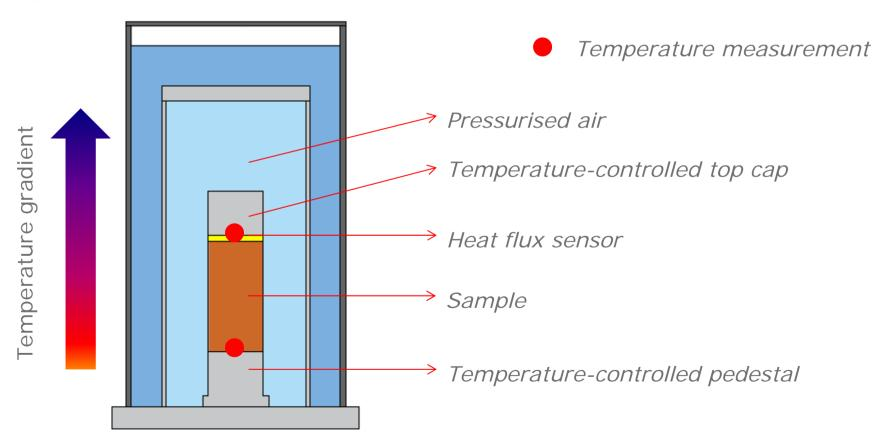
- sample diameter 50 mm or 100 mm
- determine thermal conductivity under stresses up to 800 kPa
 - o divided-bar configuration (two materials)
 - o thermal flux sensor
- determine hydraulic conductivity under temperatures between 5 deg C and 85 deg C and stresses up to 5 MPa

Three possible configurations for the apparatus

New Experimental Equipment

Thermal & Hydraulic conductivity cell

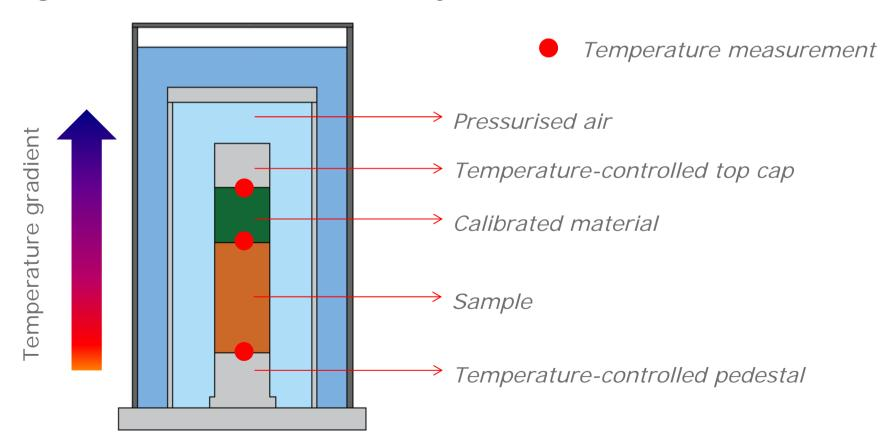
Configuration I – Thermal conductivity with heat flux sensor



New Experimental Equipment

Thermal & Hydraulic conductivity cell

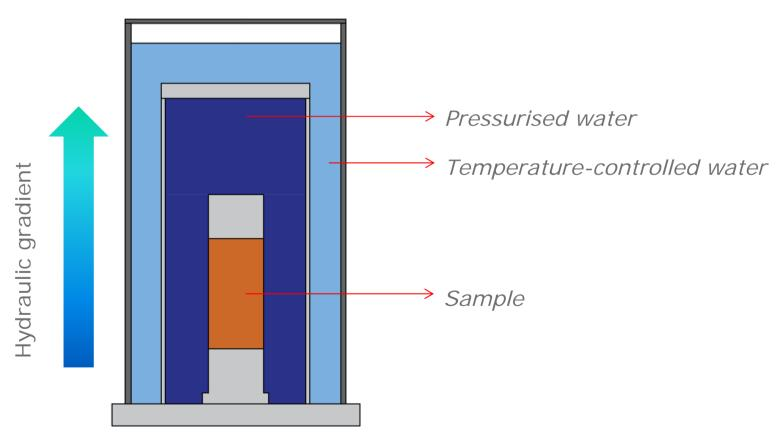
Configuration II – Thermal conductivity with additional material



New Experimental Equipment

Thermal & Hydraulic conductivity cell

Configuration III – Hydraulic conductivity




New Experimental Equipment

Temperature-controlled oedometer Temperature-controlled water Main characteristics sample diameter – 70 mm strain-controlled loading working temperatures from 5 deg C to 85 deg C Stiff ring PVC Wall

New Experimental Equipment

Direct measurements of thermal conductivity & heat capacity




Thermal conductivity sensor

(manufactured by East 30 Sensors)

Thermal conductivity & heat capacity sensor

(manufactured by East 30 Sensors)



Summary & Conclusions

- Integrated approach to research on ground source energy systems with experimental characterisation, computational modelling and field work
- Numerical code ICFEP upgraded to deal with Thermo-Hydro-Mechanical problems (e.g. open-loops, thermo-active piles)
- Experimental facilities include two temperature-controlled triaxial apparatuses, one conductivity cell and one oedometer
- Design of experimental equipment based on FE simulations



Thermal testing of soils

Recent developments at Imperial College

GSHPA Autumn Seminar 2014 26 November 2014, De Montfort University, Leicester David M. G. Taborda